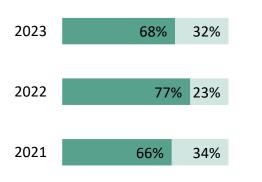
# Virginia State Opioid Response (SOR) Grant Recovery Hiring Survey 2021 - 2023

Hiring data was collected from agencies receiving SOR recovery funding in April each year from 2021 to 2023. There was slight variations in participating organizations across the three years: 38 agencies responded in 2021, 39 responded in 2022, and 41 responded in 2023. This report was prepared by OMNI Institute, Virginia's SOR evaluation partner.

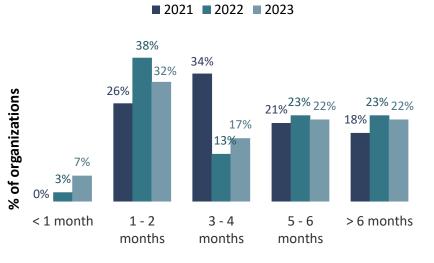
### **Open Recovery Positions**

Two out of every three organizations had at least one open recovery position in April each year the past three years.

- One or more open recovery positions
- No open recovery positions



In **2022** and **2023**, a higher proportion of recovery position were filled in two months or fewer than in **2021**.



% of organizations

Average length of time to fill an open position

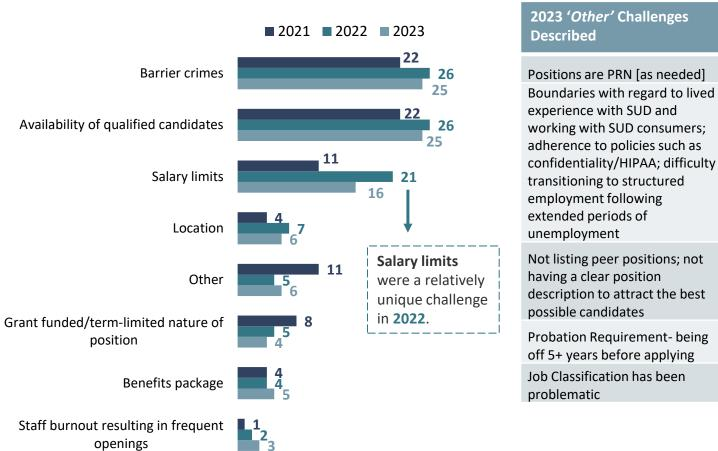
# **Difficulty Filling and Retaining Positions**

The average difficulty rating for filling and retaining recovery support positions has remained steady over time, with organizations reporting more difficulty in filling positions compared to retaining positions.



## **Challenges with Filling Recovery Positions**

**Barrier crimes** and **availability of qualified candidates** have been the two most frequent challenges to filling recovery positions across all three reporting years.



#### Number of organizations that selected each challenge

Hourly wages for entry-level peer positions were slightly higher in 2023 compared to 2022 (this question was not asked in 2021).





<u>Click here</u> to access *past Recovery Hiring Services reports*, summarizing the same questions asked in prior years.